

NewGlassTechnology

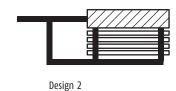
Profile system All-glass horizontal sliding wall Top hung construction consisting of individually sliding panels Panels open to the inside, outside or to the centre Opening of panels by sliding to one side or to both sides Optionally with revolving blind frame Height adjustment after installation possible
Fittings All fittings are concealed within the profiles Low-maintenance, non-corroding and failsafe hardware components Elements are locked via a floor bolt An integrated pass through panel with a lever-operated multiple locking system, lock and profile cylinder can be provided
Running assembly Each element is guided by two running assemblies sliding in a ceiling mounted aluminium track Low-noise, low-wear, heat- and cold-resistant rollers Running assemblies pivot at any angle between 90° and 180°
Sealing and ventilation Vertical gap of approximately 3 mm between the panels Gap may be closed by fitting gap gaskets Brush gaskets are fitted horizontally at the top and bottom on the inside and outside Lower and upper brush gaskets are attached to the panel frames and not to the guide tracks
Glazing B , 10 and 12 mm tempered safety glass panes (ESG-H) B Panes secured via concealed screw-fixing system in top and bottom panel profiles B Subsequent replacement of panes without difficulty Subsequent replacement of panels without difficulty

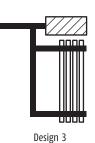
CE tested SUNFLEX Quality



Basic parking bay designs



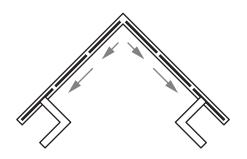


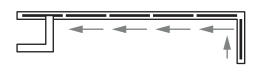


NewGlassTechnology

Other parking bay designs on request

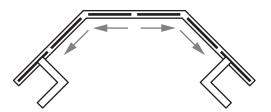
Corner angles 90°





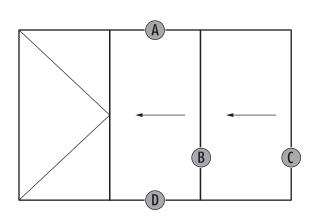
Corner angles 90°-180°



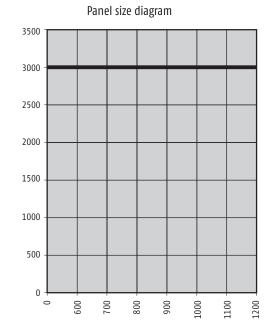


Other floor plan geometries upon request





Details at uneven panel partion in one direction



Ref.	Section	Description	Page
	SF40HSW-001	Vertical-Section, panel profile + glazing variants	4
D	SF40HSW-004	Vertical-Section, locking socket	4
D	SF40HSW-005	Vertical-Section, flush bottom track	4
Α	SF40HSW-002	Vertical-Section, top track standard	4
Α	SF40HSW-003	Vertical-Section, top track + overlay profile inside + outside	5
В	SF40HSW-101	Horizontal-Section, panel – panel	5
C	SF40HSW-102	Horizontal-Section, panel - blind frame	5
В	SF40HSW-103	Horizontal-Section, panel – panel inside bending 162° – 180°	5
В	SF40HSW-104	Horizontal-Section, panel – panel inside bending 90° – 162°	6
В	SF40HSW-105	Horizontal-Section, panel - panel outside bending 120° - 180°	6
В	SF40HSW-106	Horizontal-Section, panel – panel outside bending 90° – 120°	6



